

# Fiber to the Premise

Monthly Dashboard: September 2022

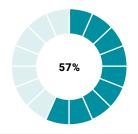


Borina

# **TAKE RATE**

# **ACTIVE SERVICE AREA**





# RESIDENTIAL

### **Project Milestones**

0-32%: Planned Ramp-Up During Construction 42%: Expected Take Rate After Full Buildout

32%: Business Plan Break Even After Full Buildout 42-53%: Projections Exceeded

Notes: Take Rate: Take rate is the percentage of total potential residential customers in active areas that subscribe for service Learn more at <a href="https://www.LovelandPulse.com/TakeRate">www.LovelandPulse.com/TakeRate</a>
Active Service Area: Percentage of residents and businesses that are currently serviceable by Pulse.

## FIBER TO THE PREMISE HEALTH GAUGE





# **SCHEDULE**

## **BUDGET**

Schedule: One hundred and nine weather days since November 2019 have impacted production rates but softenane. One internal and internal evaluation days since revening 2017 have impacted production rates but remain within seasonal expectations.

Budget: Costs to date higher than anticipated as final design quantities were finalized, but are expected to

stay within current budget.

# **TYPICAL SERVICE AREA SCHEDULE**

 From the time that network construction begins in a neighborhood, we are typically able to begin providing service within six to nine months.

# **MILESTONES COMPLETED** SINCE LAST REPORT

- Number of completed areas with boring complete: 142
- Number of areas with fiber installation complete: 131

# **PULSE NETWORK CONSTRUCTION MAP**

 Present-day snapshot of Pulse network construction and service availability www.LovelandPulse.com/Map

### **MILESTONES IN PROGRESS**

- A controlled release of Pulse services.
- Construction in the Big Thompson Canyon for the CCSG program
- Pulse Affordable Connectivity Program (ACP) Supplement launch

# **MILESTONES NEXT STEPS**

- New <u>Check Availability</u> Feature on Website
- Launch of Connect Internet Package

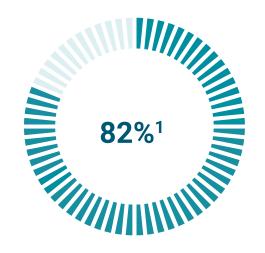
**LOST TIME SAFETY INCIDENTS TO DATE: 1** 









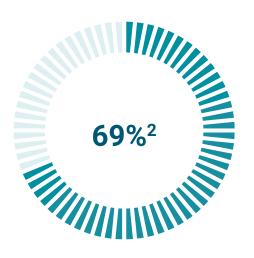


# Network Construction Progress

**Total Bore Length:** 2,505,355'<sup>3</sup>

# **Completed Bore Length:**

2,052,054'



# Total Construction Budget

**Budget:** \$90,941,664<sup>4</sup>

Expenditure to Date: \$62,886,618

\*Reported from: November 25, 2019 – September 30, 2022

<sup>1</sup>Construction progress includes active network, and Hut installation in addition to overall bored length <sup>2</sup> Invoicing follows completed work <sup>3</sup>Total boring updated based on final design estimate



Conduit Installation

Installed Vault and Locate Port

**Utility Pothole Planning** 







