

Fiber to the Premise

Monthly Dashboard: April 2022

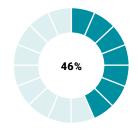


Boring Site Walk

TAKE RATE

ACTIVE SERVICE AREA





RESIDENTIAL

Project Milestones

0-32%: Planned Ramp-Up During Construction 42%: Expected Take Rate After Full Buildout

32%: Business Plan Break Even After Full Buildout 42-53%: Projections Exceeded

Notes: Take Rate: Take rate is the percentage of total potential residential customers in active areas that subscribe for service Learn more at www.LovelandPulse.com/TakeRate
Active Service Area: Percentage of residents and businesses that are currently servicable by Pulse.

FIBER TO THE PREMISE HEALTH GAUGE





SCHEDULE

BUDGET

Schedule: One hundred and six weather days since November 2019 have impacted production rates but

Software the production have been adjusted to the production have been adjusted production have but remain within seasonal expectations.

Budget: Costs to date higher than anticipated as final design quantities were finalized, but are expected to stay within current budget.

TYPICAL SERVICE AREA SCHEDULE

 From the time that network construction begins in a neighborhood, we are typically able to begin providing service within six to nine months.

MILESTONES COMPLETED SINCE LAST REPORT

- Number of completed areas with boring complete: 114
- Number of areas with fiber installation complete: 103
- New Downtown areas available for commercial services.

MILESTONES IN PROGRESS

- A controlled release of Pulse services.
- Construction in the Bia Thompson Canyon for the CCSG program
- Pulse network construction in the Downtown area continues
- · Weather conditions improve to permit burying of temporary winter service drops

MILESTONES NEXT STEPS

- Opening of new areas for customer sign-ups.
- Release of Pulse Rollout Map - Coming May 2022!

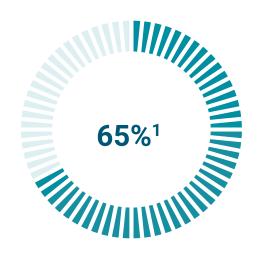
LOST TIME SAFETY INCIDENTS TO DATE: 1







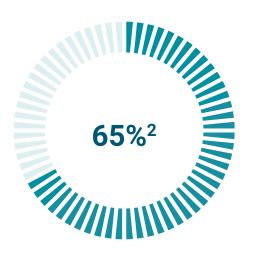




Network Construction Progress

Total Bore Length: 2,505,355'³

Completed Bore Length: 1,734,450'



Total Construction Budget

Budget: \$75,941,664⁴

Expenditure to Date: \$53,407,526

*Reported from: November 25, 2019 - April 30, 2022

 1 Construction progress includes active network, and Hut installation in addition to overall bored length 2 Invoicing follows completed work 3 Total boring updated based on final design estimate

⁴ Budget total updated/corrected









Vault Inspection

Downtown Potholing

As-Built Surveys







